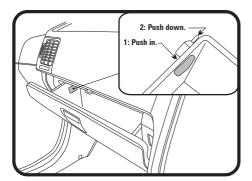


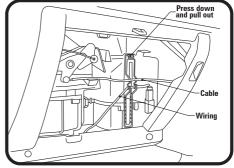


## FITTING INSTRUCTIONS FOR RYCO CABIN FILTER RCA107M

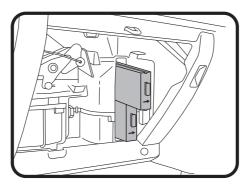
## HYUNDAI GETZ (Filter is located behind glove box)



 Open glove box and remove retaining pins on either side of glove box, then fully open glove box.



2: Remove cable and wiring from filter cover plate, push down and pull out to remove cover plate.



3: Remove used filters, replace with new RYCO filters (note direction of flow arrow) and reinstall all previously removed parts.

RYCO Group Pty Ltd 29 Taras Ave Altona North Victoria 3025 Australia www.rycofilters.com.au RYCO Group - A division of GUD (NZ) Holdings Limited. 19 Bell Avenue, Otahuhu, Auckland 1060, New Zealand www.ryco.co.nz